

AE-MN5043 Series Mobile Video Recorder

AE-MN5043 series NVR is a professional solution to vehicle video and audio management with built-in Linux operating system. It supports CVBS video and audio output, featuring HD encoding/decoding, transmission based on 4G wireless network, satellite positioning, secure data storage, HDD vibration absorber, alarm input/output, driving information collecting and ports added for peripheral devices. It provides camera selection and coding solutions specialized in video and audio recording management for public transports, school buses, taxis, learner-driven vehicles, trucks, etc.



Application

The anti-corrosion performance level of AE-MN5043 series NVR is standard. It is suitable for regular scenarios only and might be damaged when exposed to corrosive environment.

Description of anti-corrosion performance level:

Anti-corrosion Performance	Application
Professional	Coastal areas, wharfs, ports, ships and chemical factories, etc.
High	Areas exposed to acid rain; areas over 1.24 miles (1 km) away from the coastline
Standard	Regular environment with little corrosion exposure

Key Feature

- 4-ch IP cameras connectable via PoE interfaces, and 4-ch IP cameras extendable via PoE switch.
- Up to 2MP resolution of H.264/H.265 compression for each IP camera.
- Pluggable dummy HDD for HDD with up to 2 TB capacity.
- User-friendly GUI providing easy and flexible operations.
- Pluggable 4G module and Wi-Fi module providing flexible data transmission solutions.
- Built-in GPS module precisely positioning the vehicle via the satellite and recording the location information in the video stream.
- Information collection interfaces collecting driving information such as left/right turn, braking, reversing, etc.
- Specialized aviation connectors ensuring signal stability.
- Shutdown delay (0 h to 6 h) and 24-hour scheduled startup/shutdown.
- Build-in super-capacitor prevents the mobile NVR from damage caused by sudden power outage.
- Wide-range power input (+9 VDC to +36 VDC).
- Power-off protection prevents key data loss.
- Aluminum die-cast chassis with no fan design well adaptable to working environment.
- Software-based firewall supported.
- Support accessing via WEB browser.
- Support recording backup on redundant HDD/SSDs.





Specification

Model		AE-MN5043	
Video/Audio Input	IP Camera	4-ch connected via PoE interfaces and 4-ch extendable via PoE switch.	
Viaco, Addio ilipat	Two-way Audio	1, integrated in EXT.DEV interface	
Video/Audio Output	Video Output	Main output: 1, integrated in EXT.DEV interface VGA: 1	
	Audio Output	1, integrated in EXT.DEV interface	
	Video Compression	H.264/H.265	
	Encoding Resolution	Main stream: 1080P/720P/WD1/4CIF Sub-stream: 720P/WD1/4CIF/2CIF/CIF	
Encoding/Decoding	Frame Rate	PAL: 1 to 25 fps; NTSC: 1 to 30 fps	
Parameters	Audio Compression	G.711a/G.711u/G.722.1/G.726	
	Stream Type	Video, video & audio	
	Audio Bitrate	16 Kbps	
	Dual Stream	Supported	
Storage	HDD/SSD	2 × 2.5 inch HDD/SSD, up to 2 TB for each HDD/SSD HDD/SSD data can be exported locally via this converter (optional) (A dummy HDD with 2 HDD/SSDs can be extended; Not for baseline. Note the SD card capacity when ordering)	
	SD Card	$1 \times SD$ card, up to 256 GB (not for baseline. Note the SD card capacity when ordering)	
	4G Dialing	1 × 4G card slot, 1 ×FAKRA antenna	
Wireless Network	Available Module	5G module(optional)	
Wireless Network	Wi-Fi	WI58 model: 2 × 5.8 G Wi-Fi SMA antenna (Optional. 802.11B/G/N and 802.11AC are selectable. 1 antenna is needed for 802.11B/G/N module. 2 antennas are needed for 802.11AC module.)	
GNSS (Global Navigation GPS		GPS (Global Positioning System) & GLONASS (Global Navigation Satellite System), 1 × FAKRA antenna	
	Network Interface	 Front panel: 1 ×10M/100M RJ45 Rear panel: 1 × 10M/100M M12 6-pin aviation connector Note: The front and rear network ports are at different network segments and the 6-pin aviation network cable female head to RJ45 is optional. 	
	Serial Port	$1 \times \text{RS-232}$ (harness is optional), $1 \times \text{RS-422}$ (integrated in EXT.DEV interface)	
External Interface	USB Interface	 Front panel: 1 × USB 2.0 Rear panel: 1 × USB 2.0 (5-pin aviation connector) 	
	Sensor-in	4 high/low level signal inputs	
	Alarm Input	4 high/low level signal inputs, 1 pulse signal input, 1 BUTTON input	
	Alarm Output	2 relay signal outputs	
General	Operating Method	Mouse, IR remote control, Web control, and touchscreen	
	G-sensor	Built-in	
	Remote Control	Optional	
	Power Supply	+9 to +36 VDC	
	Consumption	 Standby: ≤ 0.5 W Full load: ≤ 45 W Note: Without peripheral and storage media ≤ 20 W 	
	Working	-10 °C to +60 °C (+14 °F to +140°F)	



	Temperature	
	Working Humidity	10% to 95%
	Device Dimension (W × D × H)	206 × 225.4 × 60.1 mm (8.1 × 8.87 × 2.37 inch)
	Device Weight (Without Storage Media)	1.66kg (3.67 lb)
	Certification	CE/FCC/Emark/EN50155/CB/EN45545/ROHS 2.0/ISO-7637-2

Available Model

AE-MN5043 (RJ45/M12)

AE-MN5043 (RJ45/M12) + AE-MP1460/GLF/S, (supports 4G dialing),

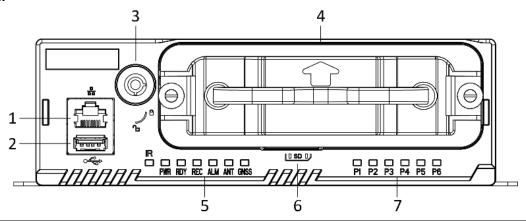
AE-MN5043 (RJ45/M12) + AE-MP1460/GLF/WI58/S, (supports 4G dialing and 5.8G Wi-Fi)

AE-MN5043 (RJ45/M12)+ AE-MP1460/GLF/WI/S, (supports 4G dialing and 2.4G Wi-Fi)s

* 4G and Wi-Fi functions are supported only when AE-MP1460 Mobile Wireless Component is equipped with AE-MN5043.

Physical Interface

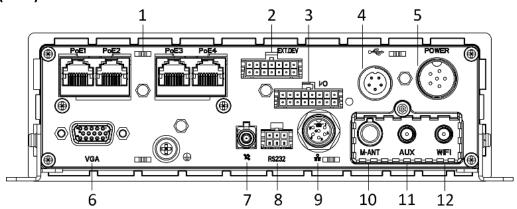
■ Front Panel



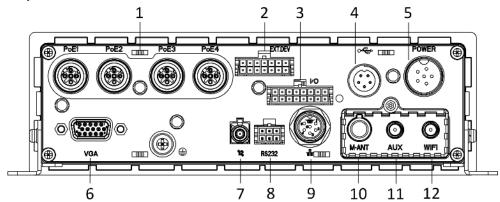
No.	Name	No.	Name
1	10M/100M RJ45 Ethernet interface	5	PWR: Power indicator
			RDY: Ready indicator
			REC: Record indicator
			ALM: Alarm indicator
			ANT: Dialing indicator
			GNSS: Positioning indicator
2	USB 2.0 interface	6	SD card slot
	Dummy HDD/SSD lock	7	P1 to P4: Video input connector indicator
			P5: Video input of 6-pin aviation connector
3			indicator
			P6: Front panel network interface status
			indicator
4	Dummy HDD/SSD		



Rear Panel(RJ45)



Rear Panel(M12)

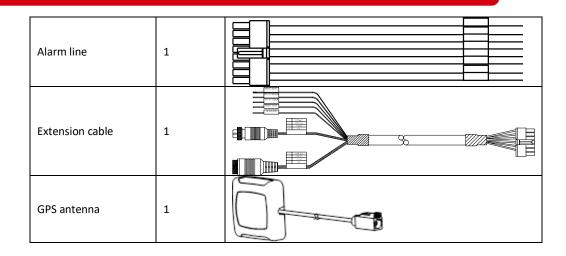


No.	Name	No.	Name
1	Network	7	Satellite
1	camera inputs	,	positioning antenna interface
2	RS-422 communication interface, two-way audio interface, and CVBS video output	8	RS-232 (for debugging)
3	Alarm in, alarm out, and sensor-in	9	10M/100M M12 6-pin aviation network connector
4	USB 2.0 of 5-pin aviation connector	10	4G dialing antenna interface
5	Power supply	11	Auxiliary Wi-Fi antenna interface
6	VGA video output interface	12	Wi-Fi antenna interface

Packing List

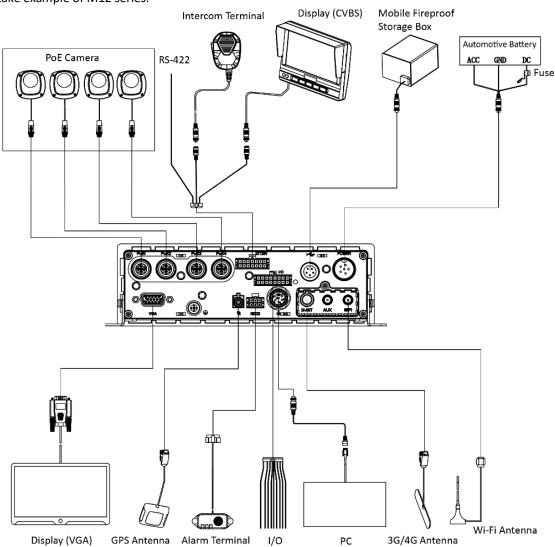
Description	Quantity	Picture
Fuse	2	
Power cord	1	
Кеу	1	





Peripheral Connection

* Here we take example of M12 series.





Distributed by

HIKVISION°

Headquarters

No.555 Qianmo Road, Binjiang District, Hangzhou 310051, China T +86-571-8807-5998 overseasbusiness@hikvision.com

Hikvision USA T+1-909-895-0400

sales.usa@hikvision.com

Hikvision Australia T+61-2-8599-4233 salesau@hikvision.com

Hikvision India T+91-22-28469900 sales@pramahikvision.com

Hikvision Canada T+1-866-200-6690 sales.canada@hikvision.com

Hikvision Thailand T+662-275-9949 sales.thailand@hikvision.com Hikvision Europe T +31-23-5542770 sales.eu@hikvision.com

Hikvision Italy T +39-0438-6902 info.it@hikvision.com

Hikvision Brazil T +55 11 3318-0050 Latam.support@hikvision.com

Hikvision Turkey T +90 (216)521 7070- 7074 sales.tr@hikvision.com

Hikvision Malaysia T+601-7652-2413 sales.my@hikvision.com Hikvision UK & Ireland T +01628-902140 sales.uk@hikvision.com

Hikvision South Africa Tel: +27 (10) 0351172 sale.africa@hikvision.com

Hikvision France T +33(0)1-85-330-450 info.fr@hikvision.com

Hikvision Kazakhstan T +7-727-9730667 nikia.panfilov@hikvision.ru

Hikvision Vietnam T +84-974270888 sales.vt@hikvision.com Hikvision UAE T +971-4-4432090 salesme@hikvision.com

Hikvision Singapore T +65-6684-4718 sg@hikvision.com

Hikvision Spain T +34-91-737-16-55 info.es@hikvision.com

Hikvision Tashkent T +99-87-1238-9438 uzb@hikvision.ru

Hikvision Hong Kong T +852-2151-1761 info.hk@hikvision.com **Hikvision Russia** T +7-495-669-67-99 saleru@hikvision.com

Hikvision Korea T +82-{0}31-731-8817 sales.korea@hikvision.com

Hikvision Poland T +48-22-460-01-50 info.pl@hikvision.com

Hikvision Indonesia T+62-21-2933759 Sales.Indonesia@hikvision.com

Hikvision Colombia sales.colombia@hikvision.com